Technical Information TI 199F/00/en

Operating Instructions 017280-1000

System Components Power Supply Unit NT 471

Power supply unit in Racksyst plug-in board design





















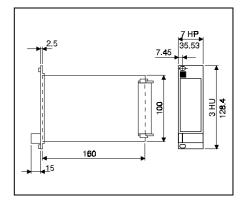
Application

The NT 471 module is an extremely compact power supply unit built as a Racksyst plug-in board. It is designed to supply a complete rackful of 4 HP or 7HP Racksyst transmitters (including supply unit) with a voltage of 24 VDC, in an industrial environment.



Installation

Install in a rack outside hazardous areas. Ensure that the necessary contact protection is provided, observe the permissable ambient temperatures, and avoid excessive humidity which can result in condensation forming on the printed circuit board.



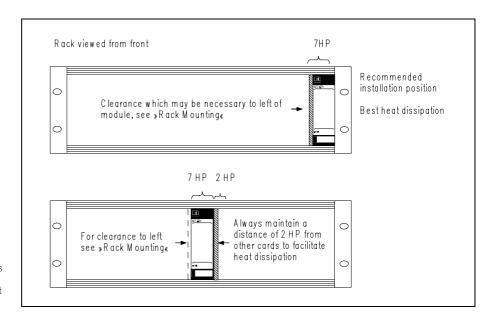
Dimensions in mm of the Racksyst power supply unit NT 471 plug-in card

Rack Mounting

We recommend that the module is installed on the right-hand side of the rack (viewed from the front), since this is the best position for the heat dissipation.

A distance of min. 1 HP must be maintained to the left of the power pack
 NT 471 for every Endress+Hauser
 Racksyst with an intrinsically safe input, a min. 2 HP distance from an instrument of another manufacturer.

 Spacing is not required to the left for an Endress+ Hauser Racksyst card with a non- intrinsically safe signal input.

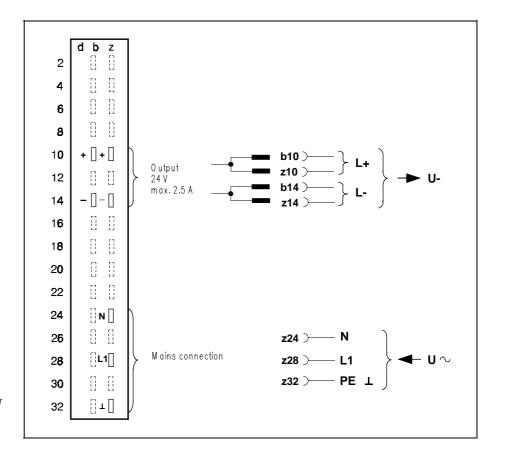


Rack installation options for the Racksyst plug-in board power supply unit NT 471

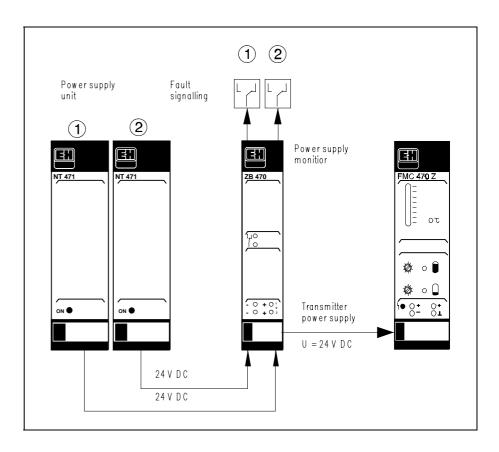
Electrical Connection

The supply unit NT 471 features a male multi-point connector in accordance with DIN 41 612, Type F. Refer to next figure for pin assignments and wiring of the female multi-point connector in the rack.

A special fuse protection facility for the mains supply is not necessary since a fine-wire fuse is integrated in the power supply unit.



Pin assignment: Viewing the contact blades of the NT 471 or the connection side of the female multi-point connector in the rack



Connection of power supply unit NT 471

Redundant current supply and fault signalling with two power supply units. NT 471 and one power supply monitoring module ZB 470.

Technical Data

- Mechanical Design
 7 HP Racksyst plug-in card (Europa)
 to DIN 41 494, Part 2 and Part 4,
 for dimensions see page 2
- Connector:
 Male multi-point connector to
 DIN 41 612, Part 3, Type F (32-pole)
- Protection Class DIN 40 050:
 Front panel IP 20, Plug-in board IP 00
- Weight: 0.4 kg
- Permissible ambient temperature Operation: 0...70°C Storage temperature: -25°C...+85°C
- Safe separation of inputs and outputs (PELV) to VDE standards 0160; 0805; and 0106, Part 101

- Electromagnetic compatibility Interference emission to EN 50 081-2 Interference immunity to EN 50 082-2 and Namur industrial standard
- Line voltage: 230 VAC, +15%, -20% 45...66 Hz, switchable to 115 VAC, +15%, -20%, 45...66 Hz with integrated line fuse
- Output 24 VDC ±2%, residual ripple 50 mV_{pp}
- No-load, overload and short-circuitproof - after remedy of the fault, the unit automatically switches back to normal operation
- Current: 0...2.5 A
- Output power: 60 W
- Efficiency: typically 84%

Product Structure

Power Supply Unit NT 471
Certificate R Standard (not certified) 2 German Lloyd
Version 0 Racksyst plug-in card, 7 HP
Power supply A 230 VAC, +15%, -20%, 50/60 Hz B 115 VAC, +15%, -20%, 50/60 Hz
0 utput 0 24 VDC ±2%, max. 2.5 A
NT 471- Order code
CNT 471- for Exalert applications
Installation kit 28/2 is required for mounting in a rack or field housing

Supplementary Documentation

- ☐ Racksyst System Information SI 008F/00/e
- ☐ Assembly Racks FXG 1
 Technical Information TI 224F/00/e
- ☐ Power supply unit monitor ZB 470 Technical Information TI 005/00/e

Endress+Hauser GmbH+Co. Instruments International P.O. Box 2222 D-79574 Weil am Rhein Germany

Tel. (07621) 975-02 Tx 773926 Fax (07621) 975345 http://www.endress.com



